

JUNCTION BOXES

Lotipak





Lamppost base junction box for posts with very small cross-sections.

Lotipak can connect up to 2 x 10mm² network cables and 1 lighting fixture cable.

Open sides and stiffened back to facilitate connection.

Cover features an integral protective cone to allow power cables to be inserted through the front.

Lamp output via the bottom, with cable guidance housing through the back of the box.

Cover with gripping notches secured by 2 captive stainless steel screws.

Mounted onto bar (fixed mounting lug) or vertical rail using M6 screw.

ADVANTAGES

Very compact.

Extractable terminal block, height adjustable, with screw fastening.

TECHNICAL CHARACTERISTICS

Max. capacity

- Up to 2 x 5G10mm² network cables (max. Ø 18mm).
- Up to 1 x 3G2.5mm² lighting fixture cable (max. Ø 12.5mm).

Casing

- · Polycarbonate, self-extinguishing.
- IP44 in accordance with IEC 60529 (open junction box: IP2X).
- · IK08 in accordance with EN 62262.
- · Class 2 (can also be supplied with insulated earth terminal).
- · -40°C to +130°C.

Product standards

· EN 61439-2.

Installation standards

· NF C17-200 and associated guides.

Standard colour

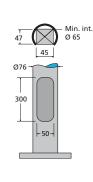
 $\boldsymbol{\cdot}$ Please contact us for other colours.

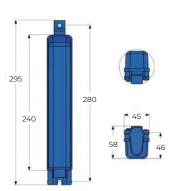
Optional

· Additional 5-point mounting lug.

Delivery

- Pre-wired with high-temperature siliconecoated wires and crimped lugs.
- Supplied with cartridge fuses and configuration labels.







LIGHTING FIXTURE OUTPUT CABLES

Via the bottom of the box only.



Main configurations

	Standard	Options		
	Staridard	TET	Cable glands	
Via the BOTTOM	1 cable	-	-	
Via the TOP	-	-	-	

CONNECTION - Integrated terminal blocks



BE2 terminal block 2 to 4 x 2 inputs, 10mm² W 37mm

Main max. configurations

	≤ 6mm²	≤ 10mm²
2 network cables	4BE2 terminal block max	4BE2 terminal block max
3 network cables	-	-

Usable width of the connection zone: 37mm.



PROTECTIONS & DEVICES - Max. volume available (mm): W 30 x D 41 x H 80



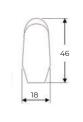
FPN W 18mm

Max. recommended combinations

		Ø	ID W 36mm	PFM W 18mm	IDIL W 28mm	ST2 W 28mm
FPN	W 18mm	1FPN	-	-	-	-

Usable width of the protection zone: 30mm.

NETWORK CABLES





Main max. configurations

	4X 6mm²	5G 6mm²	4X 10mm²	5G 10mm²	Lighting fixture cables
2 cables	•	•*	•	-	1
2 cables	-	-	-	-	2

^{*} Limit configurations: tight wiring.